


Use: Parapet, wall.



#### STANDARD

## Inclined guardrail without midrail: GCE-REI1


The SECURILISSE \* evo GCE-REI1 is used for mounting on a parapet higher than 630 mm with a coping cover.



### Offset version of z-shaped guardrail : GCE-REI1 D & GCE-REI2 D

The **SECURILISSE** • **evo GCE-REI1 D** and the **GCE-REI2 D** are suitable for parapets equipped with an insulation and a coping cover.

The GCE-RE baseplate is bolted to the offset plate. The latter is fixed on the upper face of the parapet, under the coping cover.





Aluminium offset plate. Tailor-made part as its length depends on the thickness of the insulation assembly.



## Customised for fixing on metal structures:


# The **SECURILISSE** \* **evo GCE-REI1** and the **GCE-REI2** can be easily adapted to metal tubes.

The GCE-RE base is fixed to the metal by 4 self-tapping 6.3X38 screws through a special washer.

#### **REF: KIT 101847**

**REF: 101872** Adapter washer for metal bracket.

**REF: 101116** Self-tapping screw by unit



Guardrails